



Dominic Stahl dstahl@infoblox.com

#### The Infoblox DNSSEC Solution



- Makes the process of deploying and managing DNSSEC as simple as possible
  - Transparent to the end user
  - Single-click configuration
  - Automatic and on-the-fly key generation and management
- Uses the latest technology and protocol features
  - BIND 9.7.0 with NSEC3 support
- HSM Module planed for future release



## Infoblox Appliances Automate Core Network Services



### DNS DHCP IPAM FTP/TFTP/HTTP NTP MORE...



- Integrated core network services on hardened appliances
- Centralized visibility & control of appliances, protocols and data



### **IPAM** and **DNSSEC**

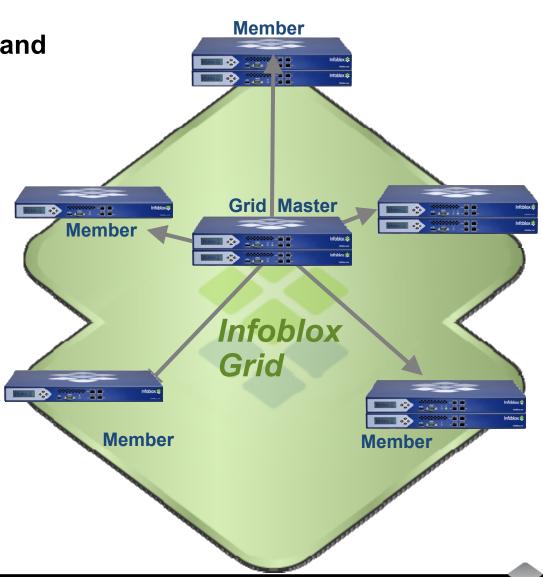


 One central Management Interface to all your DNS and even IPAM Data

API for automation

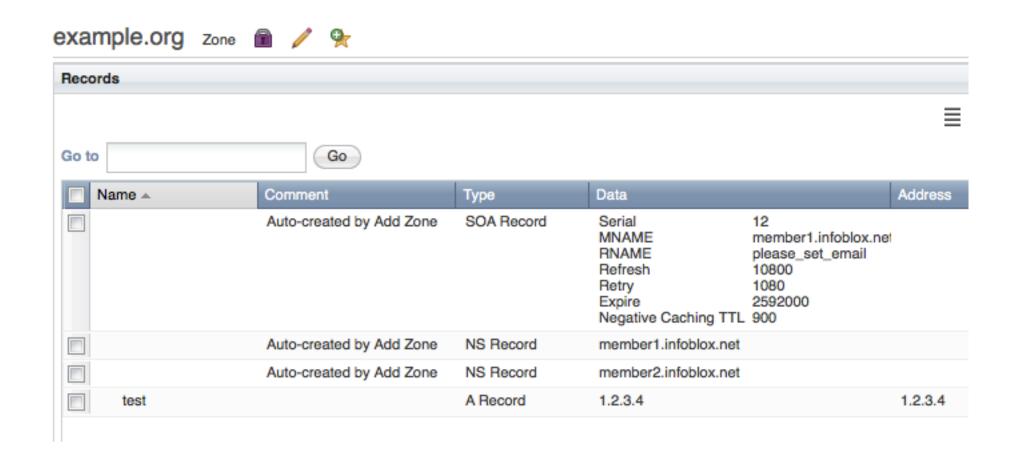
Easy to upgrade

Easy to monitor/ audit



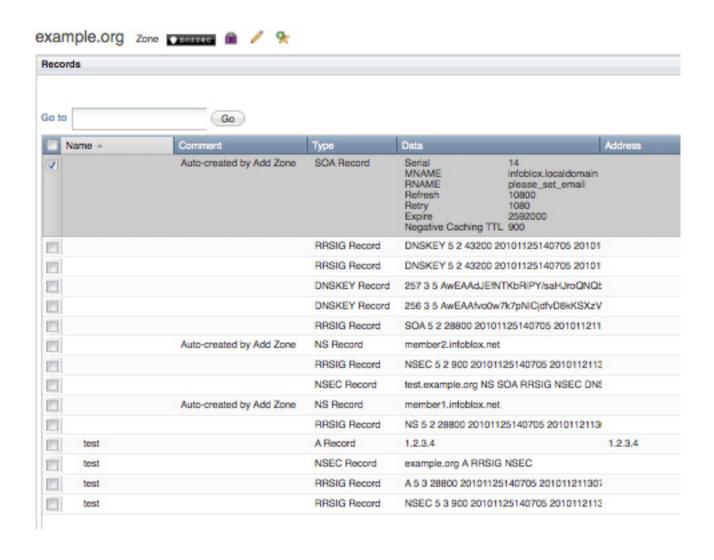
## **Example zone w/o DNSSEC**





### **Example zone with DNSSEC**

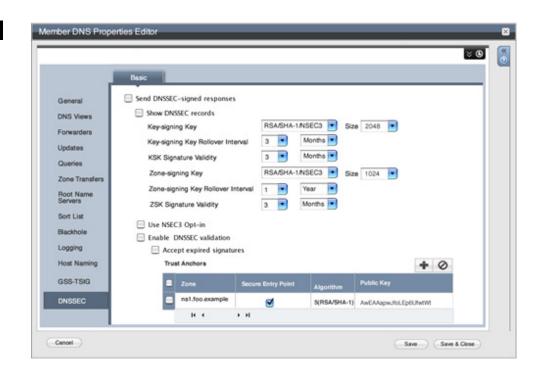




# **Easy Access to All Global DNSSEC Configuration Parameters**



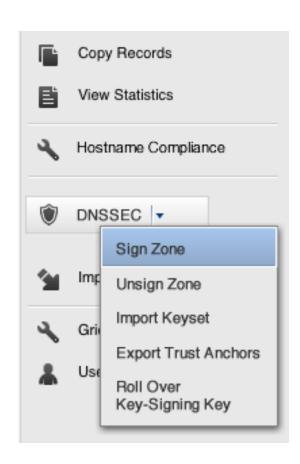
- Central configuration of all DNSSEC parameters
- Enforce standards by configuring DNSSEC parameters at a Grid level
  - Default key type, size and validity period
    - Defaults based on NIST-800-81 and RFC 4641 standards
- NSEC and NSEC3 support included



## One-Click Zone Signing and Automated Zone Maintenance

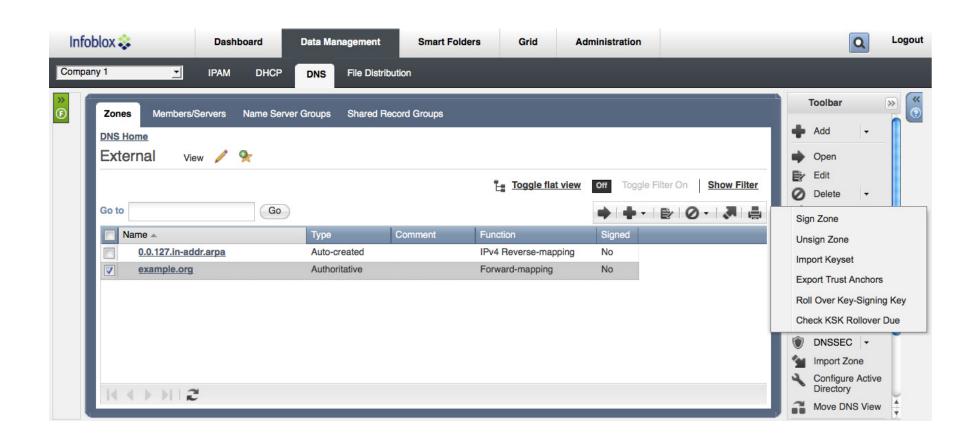


- Any zone can be signed with a single click" by using the "Sign Zone" toolbar button
  - Keys are generated on the fly and records are automatically signed
  - Auto-creation of all associated DNSSEC records
- Automatic maintenance of signed zones
  - All key expiration and resigning are handled automatically
  - DNSSEC zones automatically resigned when new records are added



#### More useful tasks...

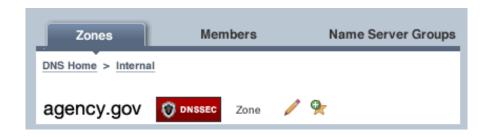


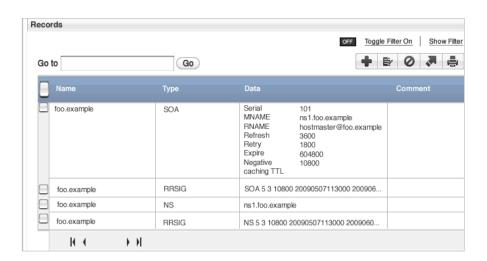


## **Automating DNSSEC – No Hassles!**



- Signed zones are easily identified with the DNSSEC icon
  - The following record types are supported: DNSKEY, RRSIG, DS, NSEC, NSEC3, NSEC3PARAM
- New Zone Signing Keys are automatically generated before the current keys expire
  - Key rollover is transparent to the admin
  - Admins are automatically notified in the GUI before keys expire



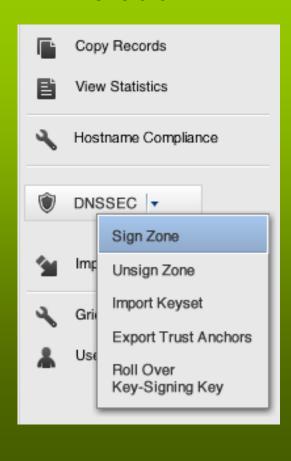


# Comparison to "command line" BIND configuration of DNSSEC



### The Infoblox way

One click

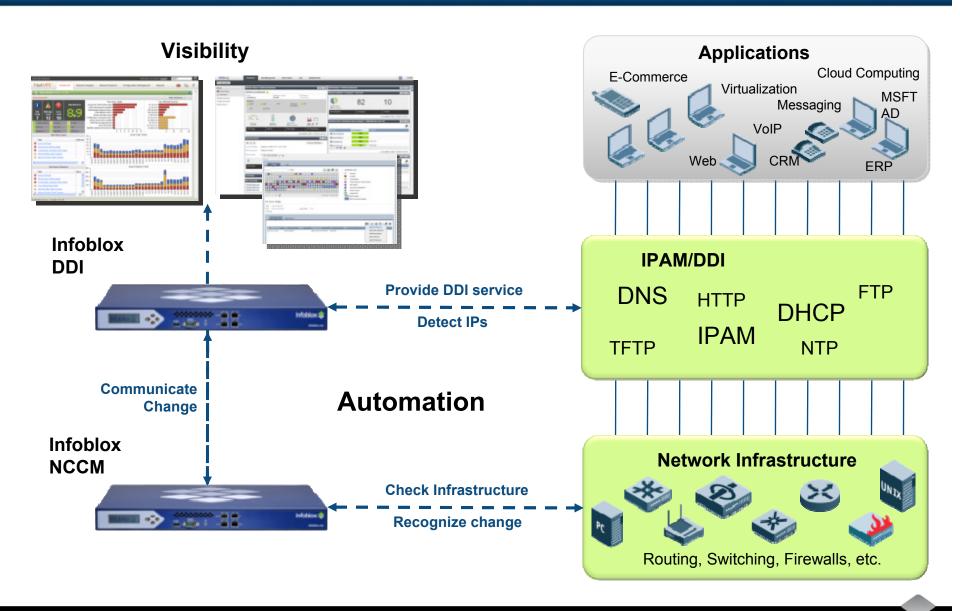


### The BIND way


- The NIST guidelines for signing a single zone with standard BIND tools are 16 pages long
- Typical steps required to sign a zone:
  - Generate a key pair for the Key Signing Key using the command line tool dnssec-keygen
  - Generate a key pair for the Zone Signing Key using the command line tool dnssec-keygen. E.g., dnssec-keygen –a RSASHA1 –b 1024 –n ZONE foo.com
  - Add the output of the KSK and the ZSK public key to the zone db file
  - Use the dnssec-signzone command line tool to sign the zone using the private key pair. E.g., dnssec-signzone –o foo.com –k Kfoo.com.+005+67829.key /var/named/zonedb.foo.com Kfoo.com.+005+45798.key
- The zone must be re-signed every time there is a change in the contents
- Manual process is error prone and can take hours
- Tool development requires significant expertise

## **Even more... also integrates NCCM**









For More Info

**DNS Security Center:** 

http://www.infoblox.com/library/dns-security.cfm

**Infobiox DNSSEC Offering:** 

http://www.infoblox.com/en/solutions/technologysolutions/dnssec.html

Infoblox general:

http://www.infoblox.com

**Cricket Liu:** 

http://www.ask-mrdns.com